


RECIRCULATING LOOP CHILLERS



APPLICATIONS Jacket Cooling Lasers **Induction Heaters Machine Tools** Welders **MRI Equipment CAT Scans**

Computers **Power Supplies** Vacuum Övens **Injection Molding** Plasma Spraying **Linear Accelerators Electron Microscopes**

FEATURES

Energy Saving Design: Unlike most process chillers, compressor runs only as needed. Storage design provides close temperature control and safety from freeze-up without constant operation.

Complete Temperature Control: Temperature adjustable within a range of 40° to 90°F (5° to 32°C) and will hold temperature within ±2°F (1°C) of setting. (1°F optional).

Welded Stainless Steel Cooling Tank: Recirculates clean coolant sealed from the atmosphere, eliminates bacterial build-up and internal corrosion.

Uses HFO Refrigerant

Eliminates use of ozone-depleting and high GWP (Global Warming Potential) refrigerant as per Montreal Protocol.

Unlimited Options

Design the perfect cooling system for any application. 60+ options to meet any special need. See Options & Accessories (www.filtrine.com/chillers/options-and-accessories) for more information.

ENERGY SAVING OPTIONS AVAILABLE CONSULT FACTORY

START-UP and FIRST YEAR SERVICE

FILTRINE Mfg. Co. provides start-up and first year service on all parts and labor. Regular maintenance on a yearly contract basis is a wise investment and will prevent costly downtime.

WARRANTY

All parts are covered FOB jobsite for (12) months from the start date or (15) months from date of shipment or whichever comes first.

SERVICE MAKES THE DIFFERENCE

Recognizing that downtime on critical medical equipment is unacceptable, Filtrine has established a national network of qualified service technicians, selected because of their extensive experience working on medical equipment chillers and their location within the "Emergency Response Zone" (approximately 40 miles). This expert and quick service is available on an 8/5 or 24/7 basis for all Filtrine medical chillers and heat exchangers.

MODEL PCP or POC-5000-540 FIELD SERVICEABLE HERMETIC MODELS

DESCRIPTION

Filtrine's PCP and POC chillers recirculate a clean coolant at constant temperature and pressure to increase the stability and consistency of water cooled machines and instruments. Choose from different condenser configurations to match your specific site requirements.

- PCP Closed Loop Chillers: Use a storage type cooling tank, with immersion coil evaporator, to provide close temperature control of recirculating coolants. The tank is sealed to prevent coolant evaporation and fouling, and supplied with a liquid level gauge, fill port and clean out. The pump recirculates coolant at constant pressure and flow, which is adjustable by turning a manual bypass valve.
- POC Open Loop Chillers: Pump liquid from an open tank or sump, through the chiller and back to the sump. An adjustable thermostat senses the make up liquid temperature, cycling the chiller to ensure constant temperature in the sump.

SPECIFICATIONS

SPECIFICAL	IONS	
COOLING C	APACITY: BTU/HR	540,000
Watts		158,264
Rating Cond	ditions	
Coolant	Discharge Temperature	68°F (20°C)
Ambien	t Temperature	90°F (32°C)
COMPRESSO	OR: HP	DUAL 25
Field se	rviceable semi-hermetic type supplied with	n condenser as
specified	d below, high/low pressure stat, freeze contro	l, head and suc-
	ges, oil pressure switch, pump down solenoid val	
expansion	on valve, refrigerant sight glass, dehydrator and	d oil separator.
STANDARD	CONDENSERS (Designated by suffix)	
W	Water cooled condenser for hookup to city or to	ower water
AR	Remote air cooled condenser furnished separate	ely for mounting
	on roof	

AR-WP Remote air cooled condenser; complete unit made weather-resistant for outdoor installation

COOLING TANK & EVAPORATOR: Capacity320 gai (1,2111)
Welded stainless steel shell and immersion coil evaporator. Tank tested
at 250# for 125# working pressure. Supplied with liquid level gauge and
insulated with closed cell thermo-elastomer with an R factor of 3.7.
PUMP: HP3
Conscitute

Capacity50 gpm (190 lpm) @ 45 PSI All bronze centrifugal pump mounted on rubber pads over a stainless steel condensation tray and supplied with unions and service valves and manually adjustable bypass valve. All piping and fittings brass, copper, or bronze and insulated with closed cell thermo-elastomer with an R factor of 3.7.

THERMOSTAT: Adjustable Range40° to 90°F (5° to 32°C) Temperature Stability.....±2°F (1°C)

CABINET: Enameled aluminum panels with stainless steel corner legs and top on a welded angle iron frame. Panels removable for access to all components.

SUPPLY POWER: 230/60/3 or 460/60/3 FLA Amps Maximum: 190 or 96

NOTE: FLA may vary depending on options. See MCA and MOP ratings on nameplate of as-built unit.

PLUMBING CONNECTIONS IN & OUT 2-1/2" (63mm) MPT SHIPPING WEIGHT......Chart on reverse





CHILLER DIMENSIONS and WEIGHTS								
MODEL	W		D		Н		SHIP WT	
NUMBER	in	cm	in	cm	in	cm	lb	kg
PCP or POC 5000-540-W								
PCP or POC 5000-540-AR	116	295	62	157	70	178	5600	2520
PCP or POC 5000-540-AR-WP								

Dimensions & weights may vary depending on options installed-consult factory.

STANDARD OPERATING CONDITIONS

OUTDOOR AMBIENT -20° to 100°F (-29° to 38°C)

OPTIONAL OPERATING CONDITIONS

OUTDOOR AMBIENT Up to 110°F (43°C) Up to to 120°F (49°C) Down to -30°F (-34°C)

NOTE: Higher ambient options may affect unit dimensions.

REMOVABLE SERVICE PANELS

Front & rear on all models.

CHANNEL SKIDS

Channel skids project 2" (5cm) front and rear. Center of 5/8" (16mm) mounting holes located 6" (15cm) from chiller end and 1" (2.5 cm) from chiller edge front and rear. Skids add 2" (5 cm) overall height to chiller.

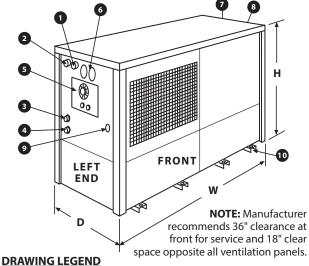
REMOTE CONDENSER

Use with **AR** Models. Furnished complete w/controls for operating in ambient temperatures to minus 20°F (-29°C), consult factory for specs. Connections for remote condenser are at right end of chiller cabinet.

NOTE

Information given in this bulletin for general use only. Confirm exact specs with factory for your specific requirements.

STANDARD MODELS Suffix W, AR & AR-WP



- Air Vent
- Fill Port
- 3 Coolant Return
- Coolant Discharge
- Control Panel
- 6 Gauges
- To Remote Condenser (AR units) Condenser Water Out (W units)
- 8 From Remote Condenser (AR units) Condenser Water In (W units)
- Electrical Connection
- Channel Skids

NOTE: Drawings are not to scale. Shown are composites of various models to illustrate hook-up locations. Confirm footprint with factory.

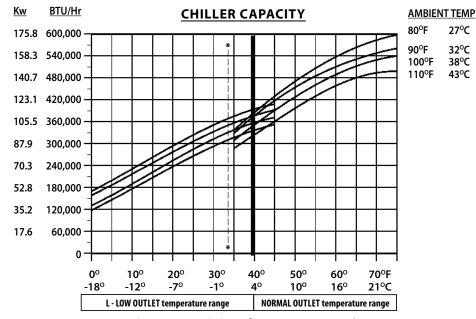
PUMP CAPACITY							
	GPM @ PRESSURE SHOWN						
PUMP MODEL*	psi	25 35		45	55		
MODEL	ft	58	58 80		126		
STD-3C	120	80	50	_			
OP-5C	140	120	80	60			
* Standard pump is 3HP, centrifugal (C) Optional pumps (OP) are available							

27°C

32°C

38°C

43°C



^{*} For outlet temperatures below 34° F - use appropriate antifreeze



